Luke 2: 41-52 Now every year his <u>parents</u> went to Jerusalem for the festival of the Passover. And when he was twelve years old, they went up as usual for the festival.

When the festival was ended and they started to return, the boy Jesus stayed behind in Jerusalem, but his parents did not know it. Assuming that he was in the group of travelers, they went a day's journey. Then they started to look for him among their relatives and friends. When they did not find him, they returned to Jerusalem to search for him. After three days they found him in the temple, sitting among the teachers, listening to them and asking them questions. And all who heard him were amazed at his understanding and his answers.

When his parents saw him they were <u>astonished</u>; and <u>his mother</u> said to him, "Child, why have you treated us like this? Look, your father and I have been searching for you <u>in great anxiety</u>." He said to them, "<u>Why</u> were you searching for me? Did you not know that I must be in my Father's house?" But they did not understand what he said to them.

Then he went down with them and came to Nazareth, and was obedient to them. His mother treasured all these things in <u>her heart.</u> And Jesus increased in wisdom and in years, and in divine and human favor.

DRAW LINES TO MATCH THE WORD ON THE LEFT WITH THE PICTURE ON THE RIGHT.


parents twelve			I. di
festival		1000	
the boy Jesus	0 0	60	27.4
travelers	D	•	(2)
to look for him	<b>a</b> a a		
three			
the temple,			7
the teachers,	=		•
listening to them		3	
amazed	(~ ~)	J	(÷) (÷)
astonished			<b>-</b>
his mother	4.0	$(\mathbf{T})$	<u></u>
in great anxiety	12		(C)
why	1 4	$\bigcirc$	O
did not understand			
in her heart			(::)


## JESUS IN THE TEMPLE

Luke 2:41-52

Find the shapes in the key box in the picture below.

After the Passover celebration, Mary and Joseph began the trip home. They were walking with many of their friends and relatives. Mary and Joseph noticed that Jesus wasn't with them but they thought he was probably walking with some of his friends. However, they soon realized that Jesus had been left behind in Jerusalem.





## JESUS IN THE TEMPLE

### Luke 2:41-52

Jesus took a special trip each year when He was a boy. To learn about this trip, add or subtract letters to fill in the blanks in the sentences below.

## A B C D E F G H I J K L M N O P Q R S T U V W X Y Z

- 1. Jesus took the trip when He was  $\left(\frac{1}{S+1}\right) = \frac{1}{1+3} = \frac{1}{J-5} = \frac$
- 2. Jesus went with (K+2) (C-2) (Q+1) (Q+2) (Q+2) (Q+2) (Q+3) (Q+2) (Q+3) (Q+2) (Q+3) (
- 3. On the trip back, Jesus' parents could not find Him. They thought He was
  - (M-1) R-3 R+1 X-4
- 4. They looked for G-2 P+3 V-1 P-3 in the city for G-2 F+4 G-2 P+3 V-1 P-3 days.
- 5. They found Him, talking to the teachers of the  $\binom{P-4}{B-1}$ 
  - them  $\frac{P-4}{R-1}$   $\frac{P-4}{T+1}$   $\frac{P-1}{B+3}$   $\frac{P-4}{T-1}$   $\frac{P-4}{S-1}$   $\frac{P-4}{S-$
- 6. Jesus asked why they didn't know that He had to be in His Father's
  - D+4 L+3 S+2 T-1 F-1
- 7. Then Jesus and His parents went G+1 L+3 P-3

Write the circled letters from above on these lines:

first word \_\_\_\_\_ second word \_\_\_\_ second word \_\_\_\_

Unscramble the two words. Write them in the sentence below.

# JESUS IN THE TEMPLE

Luke 2:41-52



Jesus stays behind in Jerusalem to talk in the temple




#### MODEL

#### Jesus in the temple

Materials – light blue paper, crayons, aluminum foil, markers, glue, grey paper, straws, patterns, thread and needle, fabric (optional)

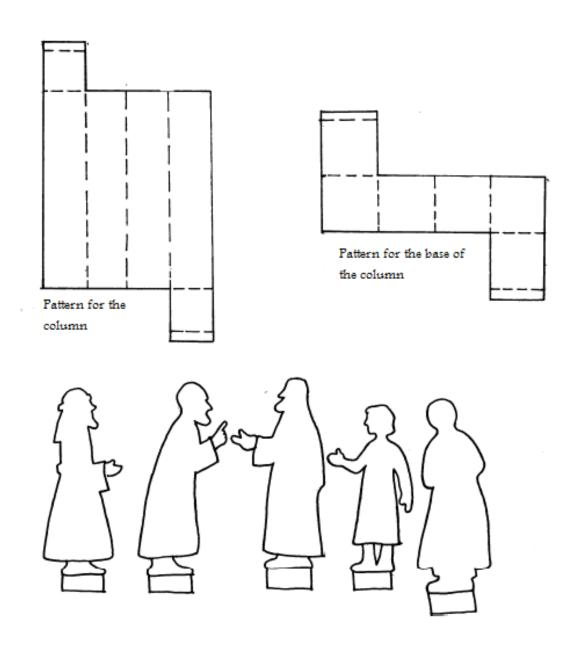
#### Instructions -

- 1. Make a copy of the patterns for each model that you will make.
- 2. Using the light blue paper, fold one of the sides length wise 6cm. Put the smallest side on the table.
- 3. Cut the roof out of grey colored paper (see the pattern included in the lesson).
- 4. Make pillars out of straws, two for each of the center pillars and one for each of the pillars on the side. You can color the pillars with markers if you choose.
- 5. If you have aluminum foil, use the pattern to make the base and the top of the pillars. If you don't have it, you can make the pillars longer and glue the pillars to the sides and the floor and roof.
- 6. You can color a design on the floor.
- 7. Color the people figures.
- 8. Use the figures in the temple to retell the story.



# Adventures with GOD!

### **PATTERNS**



# Adventures with GOD!

#### **PATTERNS**

